REDUCTION IN DRUGS DOSAGE: AN INSIGHT FROM THREE DAYS APP BASED DIETARY INTERVENTION

Dr Biswaroop Roy Chowdhury* Dynamic Memory Pvt Ltd, Faridabad, India

*Corresponding author: Dr Biswaroop Roy Chowdhury, Dynamic Memory Pvt Ltd, Faridabad.

Running title: Reduction in drug dosage

Key words: Diabetes, Insulin, Type 1, Type2, Diet

Introduction

Diabetes is a common life-style disorder characterized by hyperglycemia, impairment in insulin metabolism, increased urination, increased thirst and unexplained weight loss¹. According to International Diabetes Federation (IDF) estimated prevalence for diabetes in India was 72,946,400 cases in year 2017². Majorly diabetes is of two types, type 1 diabetes and type 2 diabetes. Type 2 diabetes forms major fraction of all the diabetes i.e. 90-95% while type 1 constitutes 5-10%. In type 2 diabetes impaired receptors don't respond to insulin while type 1 diabetes is an autoimmune disorder where there is a lack of insulin due to the destruction of beta cells¹. Furthermore, diabetes has been associated with many complications leading to poor quality of life which is shown by higher values of Hb1Ac³. It has been shown that insulin requirement can be decreased once a constant glycemic control is achieved^{4,5}. Diet plays an important role in controlling blood sugar level. In two separate studies low carbohydrate diet successfully decreased or sometime even eliminated the need for medicine^{6,7}. On the contrary, high fat diet results in the impairment of glucose level by altering binding of insulin at its receptors. The type of fatty acid changes phospholipids composition thereby changing membrane fluidity and insulin signaling⁸. In a study done in India, 55 diabetic patients were put on dietary intervention for three days. Diet mainly consists of fruits and vegetables. All the patients showed reduction in medicinal requirement with a few no longer needing a medicine⁹. Furthermore, reversal of diabetic nephropathy through ketogenic diet has been shown in mice model. Albumin/creatinine ratio, the indicator of nephropathy, as well as expression of stress-induced genes, was completely reversed by 2 months maintenance on a ketogenic diet. This diet showed the cytoprotective effect on high or low glucose induced toxicity¹⁰.

Methods

Enrollment of patients

Fifty three diabetic patients were enrolled in the study for 3 continuous days using *Diabetes 72app*¹¹ from all over India and few from other countries as well. These patients were connected to 6 member medical analyst team with the help of this app. The subjects with varying diabetes history, age groups, type of diabetes, insulin dependency and demographic profiles were part of the trial. Each participant was asked to fill a detailed DAM (Daily Diet and Medication form) which describes patient's clinical history and medication along with consent.

Clinical history of patients

Patient's age ranged from 5-66 yrs. Out of 53, 11 were diabetic type 1 and 42 were diabetic type 2 patients. Shortest duration of illness was 28 days while 22 years was recorded longest duration of illness. Of these, 9 were taking medication for blood pressure. Four were on thyroid medication. Some of them reported gastric problems and one patient was having high cholesterol.

Rationale for stopping the medicines

Patients were advised to stop all diabetic medications for those whose sugar levels were below 250 mg/dl post prandial from the first day of the trial. This cut off is based on the calculation after consulting various studies ¹². Patients were also advised to stop cholesterol, intestine and bone disease related medicines. Based on the above mentioned calculation patients were categorized in to controlled (without medication) and partially controlled group (with medication)

Average blood sugar was calculated as follows:

Average Blood sugar= <u>Fasting Blood Sugar+Blood sugar before sleep*</u> 2

*blood sugar should be taken 2 hours after dinner.

Controlled blood sugar level defines a state where patients maintain normal i.e. blood glucose range of ≤ 250 mg/dl without medicines and or insulin requirement, along with the prescribed diet in three days. Partially controlled sugar level defines a state where patients maintain normal i.e. blood glucose range of ≤ 250 mg/dl with less than 50% insulin intervention than prescribed earlier. Methodology of insulin reduction is depicted in Figure 1

Dietary Intervention

Diet consists of fruits, vegetables, soaked nuts and sprouts as described earlier⁹. Sunshine is also an integral part of the prescribed diet. Packed and refined food, nutritional supplements, non-steroidal anti-inflammatory drugs (NSAIDs), animal, dairy products and dinner at late hours are strictly denied.

Results & Discussion

Out of all 53 enrolled patients, 42 were type 2 patients and 11 were type 1. These patients were further classified as 34 males and 8 females in type 2 while in case of type 1 there were 9 males and 2 females were enrolled which is shown by Figure 2. Age wise distribution of patients is depicted in Figure 3. Patient's clinical history is given in table 1. An overview of patient enrollment to outcome has been summarized in Figure 4 *Variation in blood sugar level:*

Fasting and post prandial blood sugar level were monitored for each patient regularly for three days. Mean±SD of blood glucose was 160±87, 176±85 and 160±76 mg/dl for first, second and third day respectively. Diabetic medication including insulin and tablets were tapered gradually once consistent glycemic control was achieved (Figure 5). Third day reading represents normal blood glucose with reduced or no medication.

Blood pressure and weight

The average weight reduction in 3 days was reported as 1.68 kgs per individual. Blood pressure profile of all cases was close to standard i.e below 150/90mm Hg.

Insulin requirement:

More than 50% patients were insulin dependent (Figure 6). These include type 2 and type 1 patient. 100% of patients showed drastic reduction in insulin dosage.

Dependency on medication:

At the end of three days of intervention 100 percent of patients were free from diabetic medication excluding those (12) who were taking reduced amount of insulin. Almost all patients showed reduction in insulin requirement (Figure 7). Twenty eight patients out of 53 were those who were not taking any kind of medicines except few (24) who were recommended to continue some essential medicine for thyroid and blood pressure or

reduced quantity of insulin. Percent reduction in total insulin units and percent reduction in patient number dependent on medication are shown by Figure 8 and 9 respectively.

Analysis of type 2 patients:

42 type 2 patients were enrolled. Out of 42, 12 were insulin dependent cases. All the cases showed reduction in dosage; however one patient showed 100 percent reduction in insulin. This patient were having thyroid and blood pressure problem along with diabetes. Not only diabetic medicines but his blood pressure medicines were also eliminated. Out of all (9) BP patients' only one patient continued BP medication, rests were free from medication.

Analysis of type 1 patients

Type 1 patients are characterized by the inability to produce insulin. 11 people were identified as type 1. Each patient showed significant reduction in insulin dosage. Out of 11, 3 patients were those who were recently diagnosed with type 1 so they did not start insulin therapy. Two out of 11 showed complete reversal. Conclusion

Diabetes is grouped under non communicable diseases. Growing cases of diabetes is majorly attributed to dietary habits and sedentary life-style. Bad eating habits can result in obesity which puts individual at high risk for diabetes¹². Current study provides insight in to achieving consistent glycemic control through diet which can eventually lead to tapering of medicines. Medicines tapered were mainly diabetic and blood pressure drugs. All patients showed reduction in insulin dosage while 52 percent patients were free from any kind of medication. Keeping in mind the importance of diet, different stakeholders of diabetes care should actively involve themselves in educating people about the importance of diet which can help in disease management, and results in better quality of life¹³.

References:

1 Diagnosis and Classification of Diabetes Mellitus Diabetes Care Volume 37, Supplement 1, January 2014 2 International Diabetes Federation Available from: <u>https://www.idf.org/our-network/regions-members/south-east-asia/members/94-india.html.</u>

3 Zoungas S, Chalmers J, Ninomiya T, Li Q, Cooper ME, Colagiuri S et al ADVANCE Collaborative Group. Association of hba1c levels with vascular complications and death in patients with type 2 diabetes: evidence of glycaemic thresholds. Diabetologia. 2012 Mar;55(3):636-43.v

4 Chaudhury A, Duvoor C, Reddy Dendi VS, et al. Clinical Review of Antidiabetic Drugs: Implications for Type 2 Diabetes Mellitus Management. Front Endocrinol (Lausanne). 2017;8:6.

5 Ripsin CM, Kang H, Urban RJ. Management of blood glucose in type 2 diabetes mellitus. Am Fam Physician. 2009 Jan 1;79(1):29-36.

6 Hajime Haimoto, Mitsunaga Iwata, Kenji Wakai, Hiroyuki Umegaki Long-term effects of a diet loosely restricting carbohydrates on HbA1c levels, BMI and tapering of sulfonylureas in type 2 diabetes: A 2-year follow-up study 2008;79:350-56

7 R.D. Feinman, W.K. Pogozelski, A. Astrup, *et al.* Dietary carbohydrate restriction as the first approach in diabetes management: critical review and evidence base Nutrition, 31 (2015), pp. 1-13

8 NP Steyn, J Mann , PH Bennett , N Temple , P Zimmet , J Tuomilehto ,et al Diet, nutrition and the prevention of type 2 diabetes Public Health Nutrition: 2004, 7(1A), 147–165

9 Chowdhary B R, Diabetes Reversal by Plant-Based Diet, Journal of Metabolic Syndrome, 6:4, 2017 10 Poplawski MM, Mastaitis JW, Isoda F, Grosjean F, Zheng F, Mobbs CV. Reversal of diabetic nephropathy by a ketogenic diet. PLoS One. 2011 Apr 20;6(4):e18604. 11 Diabetes72 app. Available from: https://biswaroop.com/diabetes72app

12 Chowdhury BR (2016) For Doctors & Care Givers

11Qaseem A, Wilt TJ, Kansagara D, Horwitch C, Barry MJ, Forciea MA, et al. Hemoglobin A1c Targets for Glycemic Control With Pharmacologic Therapy for Nonpregnant Adults With Type 2 Diabetes Mellitus: A Guidance Statement Update From the American College of Physicians. Ann Intern Med. 2018;168:569–576.

12 Al-Goblan AS, Al-Alfi MA, Khan MZ. Mechanism linking diabetes mellitus and obesity. Diabetes Metab Syndr Obes. 2014;7:587–591.

13 Sami W, Ansari T, Butt NS, Hamid MRA. Effect of diet on type 2 diabetes mellitus: A review. *Int J Health Sci (Qassim)*. 2017;11(2):65–71.

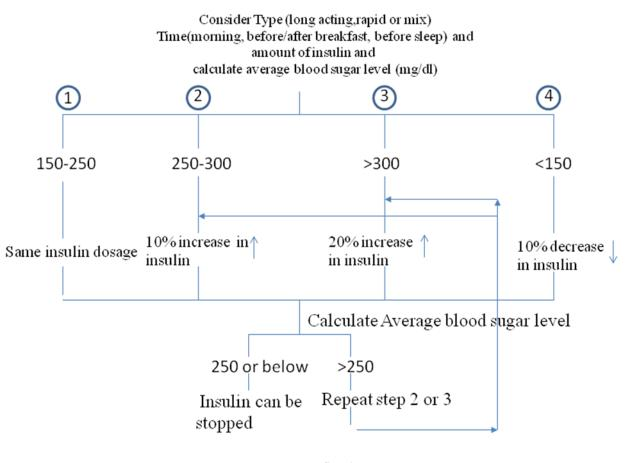
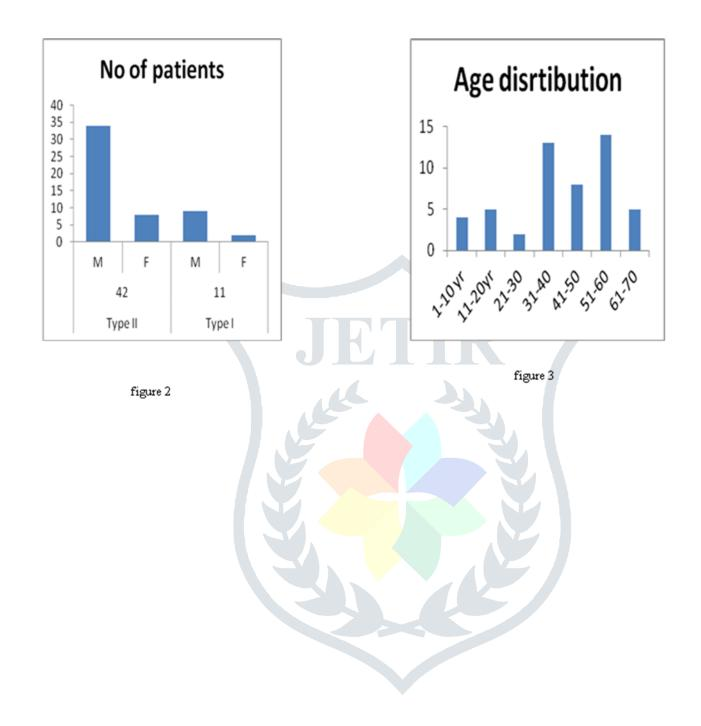
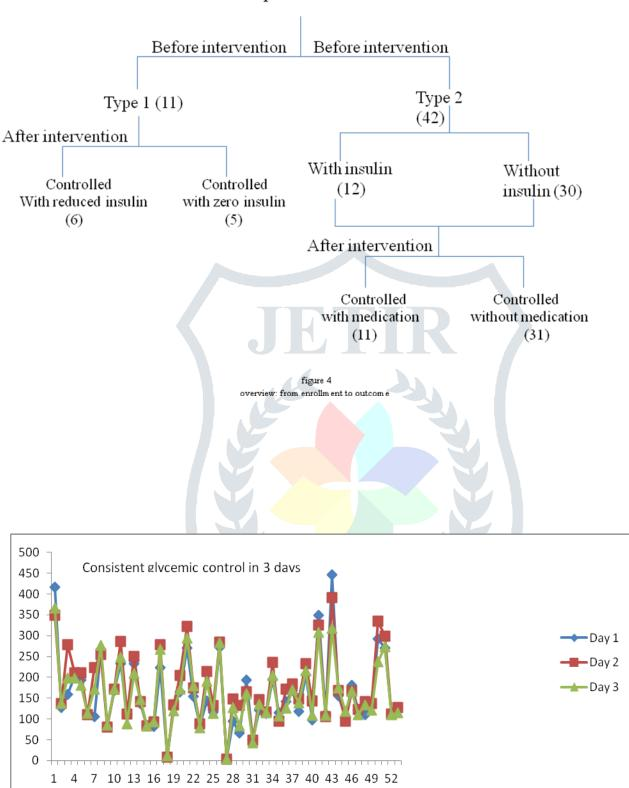


figure 1 m ethodology of insulin reduction





53 patients enrolled

figure 5

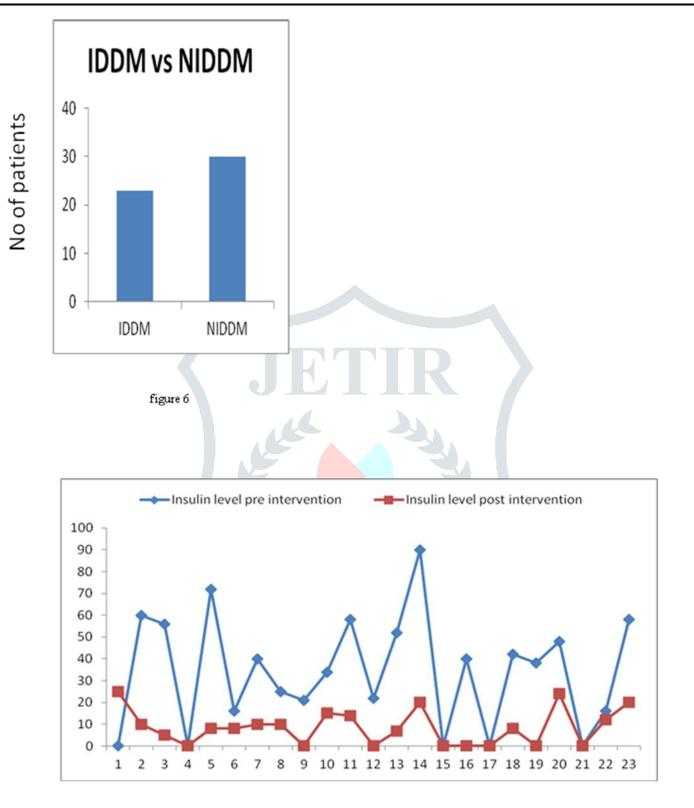


figure 7

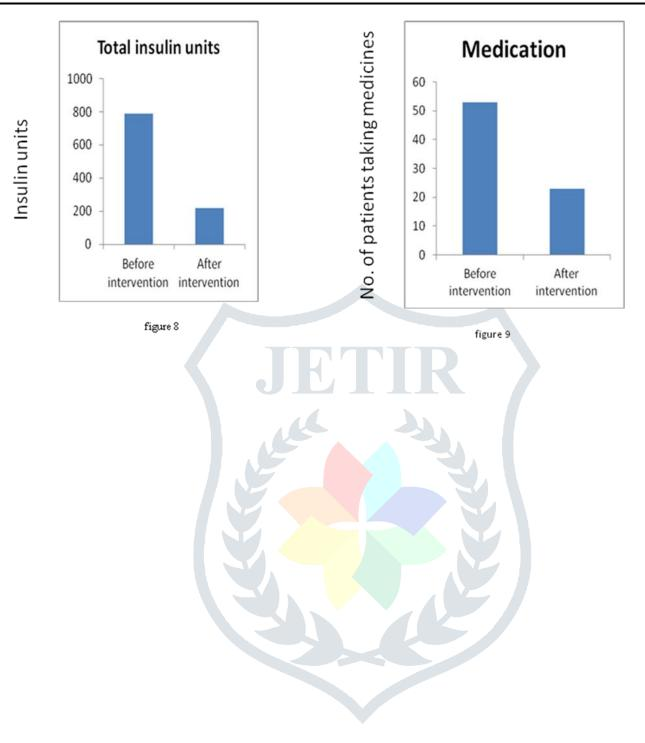


Table showing reduction in medication after dietary intervention

Patient		Medication		
code	Allergy/Remark	Pre intervention	Post intervention	
S1	Hypothyroid Mild Leg Pain GAD 3.7 C peptide 3.5	 Sugar Knocker 2 Capsule (M&noon) Diabetes Thronorm (25mcg)+ Thyrox(12.5mcg) (M) VD Green 2 Capsule (M&E) Diabetes Ayurvedic Medicine (M) Homoeopathy 8 globules (M) Diabetes 	25 +Thronorm (25mcg)+ Thyrox(12.5mcg) (M)	
S2	Fructoseamine 297	 Teneligliptin 20 mg+1000 mg Meformin (M&E) Pioglitazone 15 mg (M) Diabetes Gliclazide 80 mg (E) Diabetes Methylcobalmin with Multivitamin (M) Cetrizine 	No medicine	
S3	Chew tobacco, Report 2018 for abdomin and pelvis	 Lantus 40U (M), 20U (N) Glypten M Forte (M&N) Cetapin XR (M) Diabetes Telma CT (M) Diabetes Met XL (N) Diabetes 	10 U Lantus	
S 4	Fructoseamine 560, C-peptide 0.39	 Human Actrapid 20U (M), 18U (noon), 18U (N) Oxra 10 mg (M) Diabetes Glycomet GP 0.5 (M&N) Diabetes 	5U Lantus	
S5	Weight loss, Sexual weakness	Ayurveda Medicine	No medicine	
S6	GAD positive	1- Glucobay 25 (noon)	No medicine	
S7		 Lantus 36U (M), 36U (N) Amaryl 2mg (M) Diabetes Cetapin XR 1000 (N) Diabetes Librax (M) (benzodiazepine and an anticholinergic/ spasmolytic used to treat stomach ulcers, irritable bowel syndrome) Prelogic (N) peripheral neuropathy stopped statin and lisinipril 	Librax, Prelogic	
S 8	Acute Panceatitis attack- Dec 2017	1- Human Mixtard 6U (M) 2- Lantus 10U (noon)	8 U Lantus	
S9	Fructoseamine 272	No Medication	No medicine	
S10		No Medication	No medicine	
S11	Pancreas infection	1-Humalog Mixtard 20U (M), 20U (N) 2- creon 10000 Pancreas supplement (M, noon, E, N)	10 U Lantus	
S12		No Medication	No medicine	
S13	BP , UTI, weakness, dizziness	 Pantop DSR (acid reflux) (M) Amaryl (M&N) Diabetes Tazloc CT40 (N) BP Cipcal 500 (noon) Calcium Rozavel10 (N) Cholesterol Insugen 14-16U (M), 10U (N) Uribid 100mg (M,noon&N) UTI 	10 U Lantus	
S14		1- Lantus $6U(N)$ 2. Hympleg $5U(M)$ $5U(near)$ $5U(E)$	No medicine	
S15	Hereditary Diabetes, Dslipidemia, Cholesterol, Tryglyceride, Fatty liver, 3 mm renal stone bilateral, prostate	 2- Humalog 5U (M), 5U (noon), 5U (E) 1- Metformin BD 500 (N) 2- Tonact (N) Cholesterol 3- Carbophage SR 500 Diabetes 	No medicine	

S16	sneezing at change of season, 1 testis is under abdomen, breathlessness sometimes	1- Glimstar M2 (M) Diabetes 2- Dynaglipt (noon) Diabetes	No medicine
S17	Frozen shoulder, BP, CAD, ED	 Metformin 500 (M&N) Wosulin 18U (M), 16U (N) Ramipril 5mg (M) ACE inhibitor for BP Metoprolol 50 (M&N) BP Avas 20 (M) cholesterol and triglycerides Clopidogrel 75 (M&N) Angina Aspirin 150 (M) Iron Cap (M) 	15 U Wosulin , Avas, Clopidogrel, Asprin
S18		1- Humalog 6U (M), 12U (noon), 7U (E) 2- Lantus 33U (N)	14 U Lantus
S19	Thyroid, BP, Migraine, Leg cramp, Heart valve issue	1- Gluconorm SR (N) 2- Gluconorm G (M) 3- Revelol AM 25/2.5 (M) BP 4- Thyronorm (M)	Thyronorm (M)
S20	Kidney stone 5mm	 Human Actrapid 5U(M), 5U(noon), 5U(E) Lantus 7U(N) Berberis Vulgaris- homeopathy empty stomach Osmium homeopathic (N) Belladonna (noon) Bedwet 	No medicine
S21	Cervicitis, Chocolate cyst	1- Lantus 20U (N) 2- Actrapid 8U (M), 12U (noon), 12U (E)	20 U Lantus
S22	GB stone 2006, GB removed, Blurred vision, Calf muscle pain	No Medication	No medicine
S23		Dynaglipt M (M)	No medicine
S24		1- Ondero met (M&N) Diabetes 2- Apriglim (noon) Diabetes	No medicine
S25		1- Glucomet (M) Diabetes 2- Istamet (E) Diabetes	No medicine
S26		1- Biphasic Human 30U (M), 30U (noon), 30U (N)	20 U Lantus
S27	High Cholesterol, Low Ferritin, Migraine headaches, chocolate cyst in RT overy (Adnexa) Gall baldder polys and bil. Breast and kidney cysts	1- Metformin 250 (N) Irregularly (had gestational diabetes in 2011 and had to take insulin during last trimester)	No medicine
S28		1- Glimpride (M&N) 2- Glucobay M50 (noon)	No medicine
S29	Thyroid TSH 6.34 µIU/ml, she's pregnant	Thyrox Thyroid (M)	Thyrox Thyroid (M)
S30	BP, Depression, Cholesterol	 Amaryl 3mg (M&N) Treviamet (M&N) Xovat- Rosuvast (N) Xavor 25 BP (M) Ascard 75 (noon) Rizek 20 (noon) Seroxat 0.5 Depression 	No medicine
S31		1- Amlodipine BP 2- Metformin	No medicine

S32	BP , Depression	 Amaryl 2 (BBF & BFD) Diabetes Istamet 50-1000 (M&N) Diabetes Olmezest 50 (M) BP Evion 400 (M) Vit E Centrum Silver (M) Vit Supplement Volix 0.3mg (M&N) Diabetes Ecosprin AV 75 (N) blood thinner Depression: Prothiaden 25mg (E) Gabatin 100 ½ after tea (E) Lesuride 25mg (E) 	No medicine
S33		No medication	Thyrox 50 mg (M)
S34	Thyroid, BP	1- Novomix 30 20U (noon), 20U (N) 2- Thyrox 50 mg (M)	Thyrox 50 mg (M)
S35		Not taking insulin	No medicine
S 36	Back pain, Burning feet, Fungal infection, itching in urine track	1- Gluconorm PG2 (BBF) 2- Januvia 50mg (M) 3- Gluconorm G2 Forte (N)	No medicine
S37		Ayurveda Medicine Organic India	No medicine
S38	Acidity	 Azukon M (M&N) diabetes Ziten M (M) diabetes Veloz D (M) Acidity 	No medicine
S39	weakness, dizziness, Retinopathy, ED	1- Xigduo 10/1000 Diabetes (M) 2- Glucophage (E) 3- Victoza 10U (M) 4- Tresiba 32U (N) 5- Rosuvastatin (N)	8 U Tresiba
S40	Asthma, Stent implant Feb 2016 / Dust, Brinjal	1- Janumet 50/500 (M&N) 2- Combitide125- 2puffs (M) 3- Montek10- 1tab (N) Asthma	Montek10- 1tab (N) Asthama
S41			10 U Homolog, Telesta (B.P.)
S42		No Medication	No medicine
S43	Alkaline phosphatase slightly high 160	1- Huminsulin 14U(M), 14U(noon), 10U(E) 2- Lantus 10U (N) Rainbow Plus- Diabetes	10 U Lantus
S44	Cholesterol	 1- Duotrol (M&N) Diabetes 2- Lipaglyn (noon) hypertriglyceridemia in Type II diabetics 3- Gibtulio 25 Mg (M) Diabetes 4- Nurokind D3 (noon) Mecobalamin, a vitamin B12 coenzyme 5- Glucobay 50 (M&N) Diabetes 	No medicine
S45	ED, slow urination	 Amryl M (M) Diabetes Janumet (N) Diabetes Amryl (N) Diabetes Tezloc (M) BP Xigduo (M) Diabetes 	Tezloc,
S46	Sinus, Acidity	No Medication	No medicine
S47		No Medication	No medicine
S48	Heart blockage, Skin allergy with black spot	 1- Triglynaze (M&N) Diabetes 2- Patanjali Madhunashni (M&N) 3- Divya Hridamrit Vati (M&N) Heart Blockage Dec 2017 	No medicine
S49		No Medication	No medicine
		•	•

S50	Pancreatitis	1- Novarapid 4U (M), 6U (noon) 2- Lantus 6U (N)	12 Lantus
S51	Nerve pain & corn on foot	 METFORMAX 1000mg—1before breakfast-1 bfr dinner GLUCOBAY100 1bfr breakfast-1 bfr dinner METOCARD ZK 23.75 mg—1 in a day (heart conditions/BP) Vessel dueF 1 in a day (suppurative-necrotic forms of diabetic foot) Mixtard 30 32U (BBF) 26U (BFD) Sandoz 10 mg-1 in a day Telmizek HCT 80 mg +12.5 mg-1 in a day BP Milurit 100 mg-1 in a day 	20 u Telmizek
S52	Vitamin D Deficiency	D Rise 60k Once a month	No medicine
S53		1- Glycomet GP2 Forte (N)	No medicine

M = Morning, N=Night

